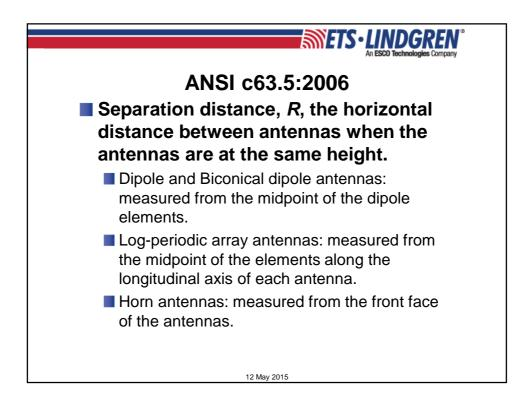
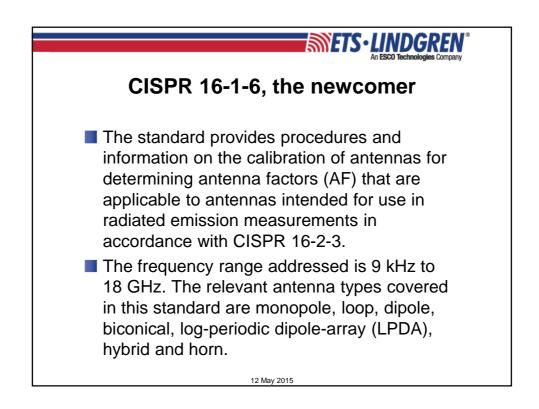
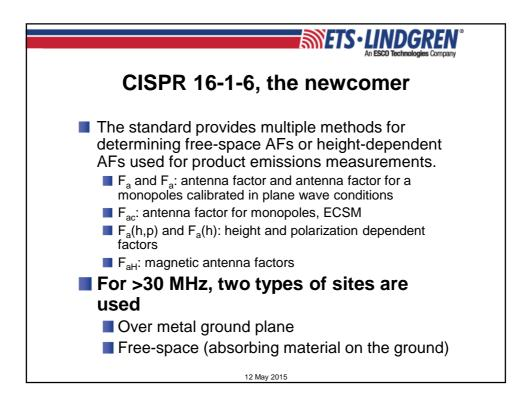



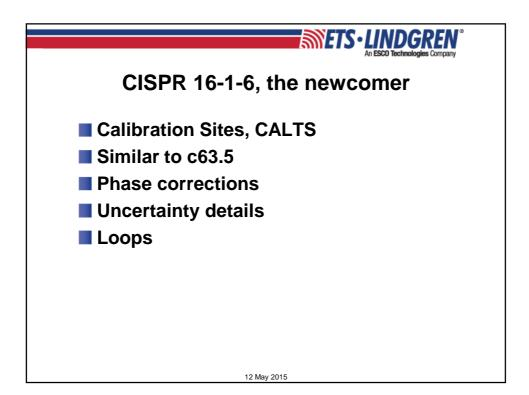
					லை	ETS·L	ESCO Technolo	
			AN	SI c	63.5			
	nang	es ov	er th	e yea	ars			
	Drovi	ously \	/ and	н				
	1 101	Jusiy N						
	Dista	nces, r	neasi	red fr	om mi	dpoint		
						•		
	Calib	ration S	Sites.	site m	eeting	g NSA	per c6	3.4
			,					
	with				-	-		
	with +	-/-2dB						
	with +	/ _0	le 1—Calibi	ration meth	ods for ante	ennas		
Antenna	with +	Tabl		ration meth			zed Site Atten	uation
Antenna Type	With +	/ _0		Clause 7		ennas nas for Normali Clause 5 + Annex G	zed Site Atten Clause 6	uation Annex H
Type Monopole	Clause 5	Tab	Product Test Clause 6		Anten Clause 5	nas for Normali Clause 5 +	Clause 6	
Type Monopole Tunable		Tab	Product Test	Clause 7	Anten	nas for Normali Clause 5 +		
Туре	Clause 5	Tab	Product Test Clause 6	Clause 7	Anten Clause 5	nas for Normali Clause 5 +	Clause 6	
Type Monopole Tunable Dipole Biconical Dipole Log Periodic	Clause 5	Tabl Antennas for Clause 5 + Annex G	Product Test Clause 6 X	Clause 7	Anten Clause 5	nas for Normali Clause 5 + Annex G	Clause 6	Annex H
Type Monopole Tunable Dipole Biconical Dipole Log Periodic Array	Clause 5 X X	Tabl Antennas for Clause 5 + Annex G	Product Test Clause 6 X X X X	Clause 7	Anten Clause 5 X	nas for Normali Clause 5 + Annex G	Clause 6 X	Annex H
Type Monopole Tunable Dipole Biconical Dipole Log Periodic	Clause 5	Tabl Antennas for Clause 5 + Annex G	Product Test Clause 6 X X	Clause 7	Anten Clause 5 X	nas for Normali Clause 5 + Annex G	Clause 6 X	Annex H
Type Monopole Tunable Dipole Biconical Dipole Log Periodic Array Broadband	Clause 5 X X X X X	Tabl Antennas for Clause 5 + Annex G	Product Test Clause 6 X X X X	Clause 7	Anten Clause 5 X	nas for Normali Clause 5 + Annex G	Clause 6 X	Annex H
Type Monopole Funable Dipole Biconical Dipole Log Periodic Array Broadband Hybrid	Clause 5	Tabl Antennas for Clause 5 + Annex G	Product Test Clause 6 X X X X	Clause 7	Anten Clause 5 X	nas for Normali Clause 5 + Annex G	Clause 6 X X	Annex H











CISPR 16-1-6, the newcome					
	10-1-0,		come		
Antenna type, frequency, MHz	Suggested method	Alternative method, frequency, MHz	Method not requiring an S		
Biconical, 30 to 300	8.4 SSM CALTS	9.3 VP CALTS	B.4.3 HP TAM height- averaging		
Biconical part of hybrid, 30 to 240		9.1 SAM FAR			
30 10 240		B.4.2 HP SAM height- averaging			
LPDA, 200 to 3 000 ⁸ LPDA part of hybrid, 140 to 3 000 ⁸ Horn, ≥ 1 000	9.4.2 TAM high above ground	9.4.3 SAM high above	9.4.2		
		ground 9.4.4 TAM or SAM in			
		FAR or with absorber on ground			
		8.4 SSM CALTS, 140 to 1 000			
		9.5.1.3 TAM in FAR, 1 000 to 18 000 ^b			
Horn, 1 000 to 18 000	9.5.1.3 TAM in FAR	9.5.2 SAM in FAR	9.5.1.3		
LPDA, 1 000 to 18 000		9.4.2 TAM high above ground			
Tuned dipole	B.5.2 SAM at "free- space" height using calculable dipole	B.4.2 HP SAM height- averaging	B.5.3 TAM at "free- space" height		
		8.4 SSM CALTS, 30 to 1 000			
a The upper frequency d	epends on the manufacture	er's specification.	•		
^b Applies only to LPDA a	ntennas.				

